


Invasive **Plants and** Animals in Delaware

DNREC Division of Fish and Wildlife





WHAT is an invasive plant?

Not native – does not naturally occur in a specific area

Aggressive – creates problems for native plants, animals and natural communities



Has very few, often *no predators* in its new location

WHAT is an invasive species?

An alien species whose introduction causes economic or environmental harm or harm to human health.

Reduces Diversity – outcompetes natives when competing for resources

Disrupts Natural Communities – can change habitat structures for other organisms

Has very few, often *no predators* in its new location (can spread or reproduce quickly) WHAT are some other characteristics?

Hardy, out-compete natives

Grow quickly

Produce many seeds and/or spread by underground root systems (rhizomes)

Produce biological toxins that suppress the growth of other plants



WHAT makes an animal invasive?

Out-competes other native animals for food, habitat, etc.

May displace or destroy plant communities (usually through eating habits and/or overpopulation)



WHERE do they come from?



HOW do they get here?

ornamental landscapes and gardens

conservation projects, erosion control

pallets and packing material

crop seed

Fur trade

Pets































WHY should we be concerned?



fire hazards

alter hydrology

alter soil chemistry

changes in plant communities and biodiversity

competition with native plants

Who is managing for invasive plants?

Dept. of Natural Resources & Environmental Control

Dept. of Agriculture

Local and national environmental organizations

Hikers, bikers, hunters, fishermen

Landscapers, gardeners

Methods of Control



Pulling

Spraying

Cutting and/or Spraying



Mowing



<image>

Aerial Spraying



Burning

What can **YOU** do?

Plant natives





Remove invasive plants in your gardens and neighborhoods

Volunteer!



A few invasive plant examples...











Japanese Wisteria







Oriental Bittersweet

































Invasive Plants To Know

Delaware has a long list of invasive plants that affect native wildlife habitats and agriculture. Below is a list of plants to know for the Envirothon.

English Ivy Hedera Helix

Spotted Knapweed Centaurea stoebe

Oriental Bittersweet Celastrus orbiculatus

Multiflora Rose Rosa multiflora

Japanese/Chinese Wisteria Wisteria spp.

Japanese Honeysuckle Lonicera japonica

Johnson Grass Sorghum halapense

Reed Canarygrass Phalaris arundinacea

Common Reed (Phragmites) Phragmites australis

Autumn Olive Eleagnus umbellata

A few invasive animal examples...









Questions?

Thank you!

Mark Ostroski Outreach Administrator DNREC Division of Fish and Wildlife



